IndeeLift® The People Picker Upper!

HFL-300/HFL-400

For Home & Business

In the home, IndeeLift's HFL's lift individuals from the floor after a fall or when getting back up from exercise, therapy, gardening or playing with a family pet.

For businesses, (assisted living, senior housing, senior centers, hospice and mobile caregivers), they allow caregivers to easily & safely recover fallen residents.








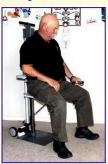
Wheelchair Transfer

HFL-300-D/HFL-400-D

Self-Operation

After a fall, the fallen person scoots to the HFL, slides or tilts onto the beveled seat, pushes a button on the wired remote, activating the motor which raises them from the floor. When ready, they simply stand up and walk away.











Assisted Operation

A helper wheels the HFL to the fallen person and assists them onto the seat, if necessary. The helper pushes a button on the wired remote which raises the fallen person from the floor. The helper can either assist them up from the seat or directly transfer them to a wheelchair.













HFL-300/HFL-400

Description

The HFL-300 and HFL-400 are identical except for rated capacity. The HFL-300 lifts a person weighing up to 300 pounds, (136kg). The HFL-400 lifts a person weighing up to 400 pounds, (181kg).

They are also available as Disability units, (HFL-300-D and HFL-400-D), which are identical to the HFL-300/HFL-400 with the inclusion of waist and chest safety belt assemblies for additional safety when lifting individuals with significant mobility challenges.

IndeeLift's patented HFLs lift a fallen person from the floor. After a fall, a person can be easily raised without the risk of injury to themselves or any helper. In the home, the HFLs allow for fall recovery without outside assistance, allowing mobility challenged individuals to remain in their homes longer, thereby maintaining their privacy, dignity and independence!

Summary of Features

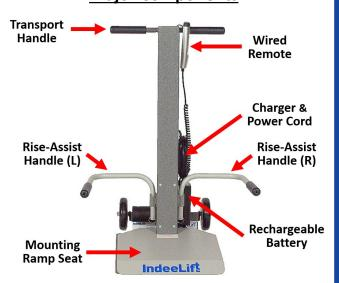
- Self or assisted operation
- Lifts a person weighing up to 300/400 lbs. to a height of 21" above the floor
- Beveled seat-front for easy slide-on access
- Wired remote for convenient operation
- Swinging/removable Rise Assist Handles for easy transfer to wheelchair
- Lightweight 65/67 lbs.
- Small footprint for tightspaces
- Powder coated for easy cleaning
- Self-contained rechargeable LithiumIon battery & battery charger with Power Cord

For Home & Business

Self or Assisted Operation

Homes
Adult Communities
Senior Centers
Assisted Living
Mobile Caregivers

Major Components



Belt Anchor Points and Safety Belts are included with the Disability units, (HFL-300-D/HFL-400-D)

Physical Specifications

HFL-300 HFL-400

Safe Working Load	300 lbs.	400 lbs.
Maximum Length	21"	21"
Maximum Height	50"	50"
External Width	15"	15"
Maximum Seat Height	21"	21"
Wheels	5"	5"
Total Weight	65 lbs.	67 lbs.

Electrical Specifications

Standard 2-prong AC power cord Operating Environment: >+5°C <+40°C Lithium Ion Battery: 29.9V DC 2600mHa

Maintain Privacy, Dignity and Independence

These products are covered by one or more patents, including U.S. Patent No. 9,808,388 B2